



Sustainable Multi-Asset Investing

# The Path Less Travelled: Investing Responsibly in Commodities

October 2023 Time to read: 14 minutes

Incorporating an often-overlooked asset class into a sustainable multi-asset portfolio

For institutional investor, qualified investor and investment professional use only. Not for retail public distribution.

Authors



Edward Hoyle Head of Total Return Strategies, Man AHL



Harry Moore Senior Client Portfolio Manager, Man AHL

www.man.com/maninstitute

# "

While fossil fuel use is a principal source of greenhouse gas emissions, other commodities will be central to the transition to cleaner energy. <sup>33</sup>

# "

There are two important aspects to consider in relation to commodities: production and utilisation. "

### Introduction

Much of the effort in sustainable investing to date has been focused on identifying companies with sustainable businesses, with a view to investing in their stock or bonds. Multi-asset sustainable investing must go beyond this, but the path forward is not well trodden. In this paper, the first in our 'Path Less Travelled' series focused on multi-asset sustainable investing, we consider investing responsibly in commodities.

We believe commodities will play a crucial role in achieving net-zero targets; while fossil fuel use is a principal source of greenhouse gas emissions, other commodities will be central to the transition to cleaner energy. Commodities can offer investors benefits through diversification and their positive sensitivity to inflation but the absence of a widely accepted framework to evaluate the ESG characteristics of the asset class acts as a barrier for many. In this paper, we seek to contribute to addressing this challenge, focusing on three main areas:

- 1. Considerations when investing in commodities
- 2. The diversifying role of commodities in a portfolio
- 3. The environmental and social characteristics of commodities

### 1. Considerations when investing in commodities

Commodity prices are influenced by supply as well as demand, with storage costs and benefits associated with utilisation leading to the "convenience yield" in forward prices. Difficulties in storage and transportation make trading in physical commodities a specialist endeavour so here we will focus specifically on investing in commodity futures, which, by extension, covers investment routes such as indexation.

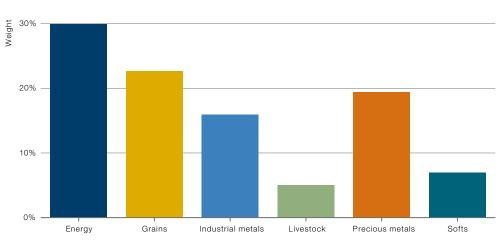
There are two important aspects to consider in relation to commodities: production and utilisation. The production of commodities not only damages the environment but can also have a negative social impact. Incidents of poor labour practices have been recorded, including dangerous working environments, the exploitation of child labour, poor pay and forced labour. Further, social damage can result from land grabbing, environmental poisoning and, in the case of livestock production, preventative antibiotic use (which can accelerate microbial resistance). While the utilisation of commodities generally has a negative environmental impact, there are some positive environmental use cases, especially relating to the transition away from fossil fuels to renewable energy. The social impact of utilisation is more often positive given commodities are necessary to support life. Crops and livestock are required for food, economic growth is supported by energy consumption through manufacturing and transport, and energy powers domestic heating.

Production and utilisation directly relate to physical commodities. This opens the debate as to whether trading commodity derivatives (such as futures) can have a tangible influence on the physical-world issues of environmental and social impact. We believe that derivatives can play an important role through risk sharing. Trading futures can impact physical commodities through influence on spot prices and hedging costs for consumers and producers. Commodity futures contracts are generally deliverable, which means that a contract held to maturity is settled by the delivery of physical commodities. Most futures contracts are not held to maturity, precisely to avoid this physical exchange. However, the link between futures and physical commodities is a fundamental one, with speculation in short-dated futures contracts potentially affecting spot prices - both upwards and downwards. Producers and consumers may use futures markets to hedge the price that they sell and buy commodities in the future (hence the name). Speculators can help balance the hedging demand between producers and consumers by shouldering some of the price risk. In other words, speculators acting in the market can offer liquidity and risk-sharing to commercial hedgers, helping them manage their revenues or costs. In this regard, speculator activity is important for markets to function. However, an excess of speculation can itself cause imbalance by forcing forward prices too far from fundamentals. In these cases, whether prices are driven too high or too low will either favour producers over consumers or vice versa. Excess speculation could also increase market volatility, which potentially increases hedging costs for both consumers and producers through higher margin costs.

#### **Tradeable commodities**

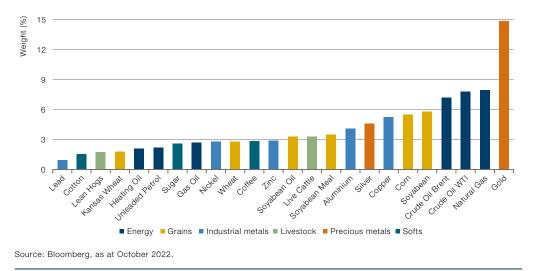
In the sections that follow, we shall focus on the Bloomberg Commodity Index (BCOM) and its constituents. BCOM is an index of commodities futures prices, with over \$110 billion estimated to be tracking it <sup>[1]</sup>. We show the 2023 target weights of BCOM by commodity and by subsector in Figure 1. While gold has by far the largest individual weight in the index, energy is the largest subsector.





Source: Bloomberg, as at October 2022.

#### Figure 2. BCOM target weights by subsector



# "

Why allocate to commodities in a long-only portfolio? Our answer is liquidity, diversification, and inflation protection. <sup>99</sup>

### 2. The diversifying role of commodities in a portfolio

The rolling of futures contracts earns a yield, which may be positive or negative depending on the factors described above. A positive roll yield is associated with "backwardation", a downward sloping forward curve, and a negative roll yield is associated with "contango", an upward sloping forward curve. Forward curves evolve through time, including switching between backwardation and contango. This implies dynamic risk premia that may be positive or negative <sup>[2]</sup>. So why allocate to commodities in a long-only portfolio? Our answer is liquidity, diversification, and inflation protection. We see this as a single case, rather than three separate arguments. Commodity prices are typically an input into headline inflation numbers, with empirical evidence demonstrating that commodities perform well during inflationary episodes <sup>[3]</sup> (see Table 1). There are admittedly other ways to protect a portfolio against inflation, including inflation-linked bonds and inflation swaps. However, alternatives to commodities tend to be less liquid and consequently more expensive to trade.

Risk premia in commodity markets may vary through time, but that does not mean that holding a diversified basket of commodities has a negative long-run return. The long-run correlation of commodities to traditional assets such as stocks and bonds is low. So, commodities provide diversification, and improved diversification allows investors to take additional risk exposure without increasing portfolio tail risks <sup>[4]</sup>. In summary, commodities can provide diversification and a liquid defence against inflation, without the long-run costs associated with buying hedges with options.

Table 1. Commodity futures returns during historical US inflationary episodes and annualised returns during inflationary and non-inflationary times

	Specific inflation regimes								Combined regimes				
	US enters WW2	End of WW2	Korean War	Ending of Bretton Woods	OPEC oil embargo	Iranian Revolution	Reagan's Boom	China demand boom	Inflation (19%)	Other (81%)	AII (100%)	Hit rate	t stat
Start month	Apr 1941	Mar 1946	Aug 1950	Feb 1966	Jul 1972	Feb 1977	Feb 1987	Sep 2007					
End month	May 1942	Mar 1947	Feb 1951	Jan 1970	Dec 1974	Mar 1980	Nov 1990	Jul 2008					
Total price level chg	15%	21%	7%	19%	24%	37%	20%	6%					
Strategy	Real return (total)								Real return (ann.)				
Industrials				115%	38%	-6%	306%	3%	19%	4%	7%	80%	1.7
Precious				28%	29%	185%	-27%	33%	11%	-2%	1%	80%	1.7
Agris		12%	6%	-23%	197%	-21%	6%	33%	7%	-3%	0%	71%	1.8
Softs				-41%	243%	15%	11%	15%	8%	-3%	-1%	80%	1.6
Livestock				69%	-21%	35%	97%	-23%	7%	1%	2%	60%	1.1
Energies	-3%	2%	-6%	-16%	264%	57%	201%	68%	41%	-1%	3%	100%	1.7
Gold					166%	154%	-18%	27%	13%	-1%	1%	67%	1.6
Silver				9%	99%	210%	-41%	36%	12%	-5%	0%	80%	1.8
Commods Aggregate		12%	6%	26%	85%	38%	84%	21%	14%	1%	4%	100%	3.1*

Source: Reproduced from <sup>[3]</sup>. Returns in grey extend history using spot returns. The hit rate is the proportion of inflationary periods with positive returns and the t-statistic corresponds to a test of whether the returns in inflationary and non-inflationary times are equal.

# 3. The environmental and social characteristics of commodities

When evaluating the ESG characteristics of commodities, it is – of course – necessary to consider the negative impact of production. But, as referenced earlier in this paper, it is important to balance this with utilisation, which may be positive.

#### Commodities and their role in the transition to a low-carbon economy

Commodities have an important place in multi-asset portfolios but are also essential for the transition to a low-carbon economy. Commodity production is unquestionably damaging for the environment and the use of commodities may have a negative environmental impact, particularly in the case of fossil fuels. However, utilisation is necessary to sustain life, and it can also be a force for environmental good. The transition to a low-carbon economy requires investment in infrastructure to produce, transport and store renewable energy <sup>[5]</sup>. Key renewable energy processes such as wind turbines or solar panels produce electricity at source. Batteries thereby become an important storage option and transportation is primarily through electrical wiring. This places industrial metals at the centre of the energy transition, given they are required for infrastructure expansion in each of production, transport and storage. The heterogeneity of commodities is apparent even within the precious-metals subsector. Silver, despite being classified as a precious metal, has important industrial

"

Commodities have an important place in multi-asset portfolios but are also essential for the transition to a low-carbon economy. **J**  applications (particularly in solar panel production), and so also plays an important role in the energy transition while gold is less important.

Orderly metals futures markets can provide producers and consumers with an opportunity to efficiently hedge their exposure to price changes.

#### **Agricultural commodities**

Investment in agricultural commodities, even via futures markets, is a sensitive and sometimes controversial topic <sup>[6]</sup>. It is a basic human right to have enough food to sustain a healthy life. The poorest in society are most likely to have this right breached, with food price volatility being a potential cause. The transmission of price volatility from short-term speculation to the prices of staple foods at the point of sale could lead to negative social outcomes. However, evidence for such transmission is mixed and effects confused further by governmental interventions, such as price controls <sup>[7]</sup>.

A further distinction can be made between commodity index investing and futures speculation. It is difficult to find evidence that commodity index investing affects future agricultural futures prices <sup>[8]</sup>. Ultimately, these risks can be mitigated by orderly, liquid markets, with a large number and variety (producers, consumers, market makers, index investors, speculators) of agents. With liquidity comes low cost of arbitrage, and hence a closer adherence of prices to fundamentals. Also, without access to risk sharing across agent types, the cost of food production could rise. Sustainable expansion in food production should be encouraged, and this may be facilitated through hedging of future price moves.

#### Quantifying the sustainability of commodities

Reinhard Friesenbichler Business Consulting (rfu) has developed a methodology for quantifying the sustainability of commodities <sup>[9]</sup>. Their scores combine the environmental and social impacts of production and utilisation. The precise weighting between production and utilisation varies by commodity, but typically just over half the weight goes to production.

In Figure 3, we show the rfu production, utilisation, and overall scores for each commodity, which lie between the values -10 and +10. We include values for BCOM, which we derived by weighting the individual commodity scores according to their 2023 BCOM target weights. It is perhaps not surprising that the production score for every commodity in BCOM is negative. The very negative production scores for live cattle (beef) and lean hogs (pork) partly relate to abusive labour practices, deforestation, microbial antibiotic resistance, and animal cruelty. Live cattle also has a very high carbon footprint relative to other foodstuffs. Gold production is associated with abusive labour practices and environmental poisoning and has a large carbon footprint relative to other metals. Soy products and coffee are also linked to abusive labour practices, deforestation, biodiversity loss and environmental poisoning from pesticide use.

In utilisation scores, fossil fuels score very negatively due to associated CO2 emissions. Live cattle and lean hogs are almost exclusively used for food, but there are serious health risks linked to red meat consumption, and global consumption is highly unequal. Soymeal is predominately used as animal feed, and so its utilisation is directly linked to livestock production. It consequently has a poor utilisation score, whereas its cousin soybean oil has a positive score as a commonly used vegetable oil for human consumption. Industrial metals and silver appear towards the right of the figure, with their higher utilisation scores in part due to their importance for the energy transition, as discussed above.

Overall, we can construct a more sustainable portfolio of commodities than BCOM by focusing investment in certain metals and grains, although investment in the latter is somewhat complicated by the possible impact on food prices.

Next, we focus on a basket of metals that are important for the transition to renewable energy, comparing it to BCOM.

# "

We can construct a more sustainable portfolio of commodities than BCOM by focusing investment in certain metals and grains.

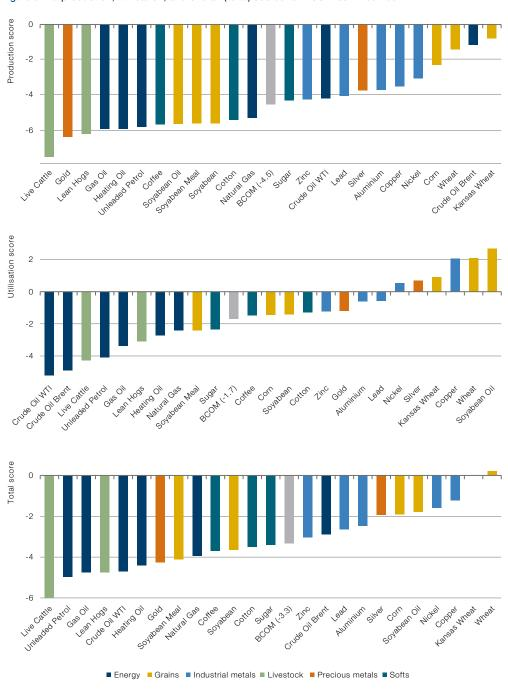


Figure 3: rfu production, utilisation, and overall (total) scores for BCOM commodities

Source: rfu, Bloomberg, Man Group.

# "

Commodity returns are driven by both supply and demand factors. <sup>33</sup>

#### Impact on returns

As we have established, BCOM is diversified across commodity subsectors. It may be more sustainable to allocate only to those commodities critical to the energy transition, such as industrial metals and silver, but this will result in different returns. Commodity returns are driven by both supply and demand factors. While energy, the largest sector in BCOM, and metals share some common demand drivers – particularly those related to economic activity – their supply dynamics are quite different.

We created a Metals index by allocating 77.6% to the Bloomberg Industrial Metals Subindex and 22.4% to the Bloomberg Silver Subindex, with monthly rebalancing. We chose these weights to be in proportion with the 2023 target weights of industrial metals and silver in BCOM. In Figure 4 we compare the returns of BCOM with our Metals index. The returns are 66% correlated. The Metals index has higher returns than BCOM over the period, but is also more volatile (20.1% versus 14.7%, annualised). Figure 4. Returns of BCOM index and a weighted combination of the Bloomberg Industrial Metals Subindex and the Bloomberg Silver Subindex (Metals)



#### **Emissions allowances**

We have seen that nearly all the commodities in BCOM are given negative sustainability scores by rfu. Our calculations score the whole BCOM as -3.3. This raises the question as to whether there are instruments with emphatically positive sustainability scores that are sensitive to inflationary forces. Emissions allowances offer a potential answer. Increased demand is likely to trigger both higher prices (inflation) and greater industrial activity (supply). Rising industrial activity can then lead to a rising market price of emissions allowances and potentially further inflation. Higher market prices of allowances can provide investors with some inflation protection, act as a disincentive for industry to pollute, and promote energy efficiency and sustainable manufacturing.

Figure 5 shows rfu sustainability scores for three tradable emissions allowances: the California Carbon Allowance (CCA), European Emission Allowance (EUA) and Regional Greenhouse Gas Initiative (RGGI). RGGI covers electricity production from fossil fuels in the northeast of the US. RGGI's utilisation score is slightly negative due to its low effectiveness in disincentivising emissions due to pricing and coverage. RGGI only covers CO2 emissions, whereas CCA and EUA cover a broader range of greenhouse gases.



Figure 5: Production, utilisation and total rfu scores for emissions allowances

### Conclusion

Commodity utilisation is necessary to support humanity and will play a key role in the transition to renewable energy. Commodities can also play an important role in a multi-asset portfolio, providing diversification and inflation protection. However, they are often overlooked in responsible investing due to difficulty in assessing their ESG characteristics. Establishing a relationship between commonly traded commodity derivatives (e.g. futures) and physical commodities is the first hurdle, since it is physical commodities that are actually produced and utilised, and so have an environmental and social impact. We believe that risk sharing provides this link as speculators bear some of the price risk associated with an imbalance between future supply and demand. While some consider speculation in commodity markets controversial, we see clear social and economic benefits to orderly futures markets. Building on the research of rfu, we demonstrate how a commodity index can be evaluated based on sustainability criteria, and how the sustainability of a commodity investment can be improved (a) through more targeted investment in commodity subsectors, and (b) by expanding the investment scope to include emissions allowances.

### Bibliography

- Bloomberg, "Bloomberg Commodity Index 2023 Target Weights Announced (press release)," 27 October 2022. [Online]. Available: https://www.bloomberg.com/ company/press/bloomberg-commodity-index-2023-target-weights-announced/.
- 2. C. B. Erb and C. R. Harvey, "The Strategic and Tactical Value of Commodity Futures," *Financial Analysts Journal*, vol. 62, no. 2, p. 69–97, 2006.
- **3.** H. Neville, T. Draaisma, B. Funnell, C. R. Harvey and O. van Hemert, "The Best Strategies for Inflationary Times," *The Journal of Portfolio Management*, vol. 47, no. 8, August 2021.
- 4. T. Abou Zeid, "Leverage Does Not Equal Risk," Man Institute, 2022.
- S. Desmyter, O. van Hemert, A. K. Muthusamy, M. Goldklang, E. Cole and A. Preston, "Climate Investment: Positioning Portfolios for a Warmer World," Man Institute, 2021.
- I. Knoepfel and D. Imbert, "The Responsible Investor's Guide to Commodities: An overview of best practices across commodity-exposed asset classes," onValues Ltd, 2011.
- 7. M. Robles, M. Torero and J. von Braun, "When Speculation Matters," IFPRI, 2009.
- 8. J. D. Hamilton and J. C. Wu, "Effects of index-fund investing on commodity futures prices," *International Economic Review*, vol. 56, no. 1, p. 187–205, 2015.
- **9.** Reinhard Friesenbichler Business Consulting, "rfu Sustainability Rating for Commodities: Methodology Description," 2022.

### Authors

#### **Edward Hoyle**

Head of Total Return Strategies, Man AHL



Edward Hoyle is Head of Total-Return Strategies at Man AHL, and is tasked with applying AHL's hedge-fund expertise to longonly investing. Edward joined Man AHL in 2017 as quantitative researcher, initially focussed on the development of risk parity and alternative risk premia strategies, and portfolio construction

for Man AHL Institutional Solutions, before becoming Head of Macro in 2020. Prior to joining Man AHL, Edward spent more than seven years in the research team at Fulcrum Asset Management, managing quant macro, systematic commodity and alternative risk premia strategies. Early in his career, he spent two years as an actuarial analyst at Allianz Insurance. Edward received an MSci in Mathematics (first class honours) from University College London, and a PhD in Mathematics from Imperial College London, where he was a member of the Mathematical Finance group.

#### Harry Moore

Senior Client Portfolio Manager, Man AHL



Harry Moore is a Senior Client Portfolio Manager at Man AHL with principal responsibility for investor engagement, new product development, and communication of Man AHL's strategies to clients. Prior to joining Man AHL in 2019, Harry worked as a hedge fund analyst at Mercer, constructing fund of hedge fund portfolios

across a broad mix of systematic and discretionary investment styles. Prior to that, he was an actuarial analyst focused on liability-driven investments and de-risking strategies for institutional clients. Before moving to focus on investments, Harry worked at Willis Towers Watson as a student actuary, managing liability models for pension schemes. Harry holds a BSc (hons) in Economics from the University of Birmingham, is a Fellow of the Institute and Faculty of Actuaries ('FIA') and holds the Chartered Alternative Investment Analyst ('CAIA') qualification.

#### Important Information

This information is communicated and/or distributed by the relevant Man entity identified below (collectively the 'Company') subject to the following conditions and restriction in their respective jurisdictions.

Opinions expressed are those of the author and may not be shared by all personnel of Man Group plc ('Man'). These opinions are subject to change without notice, are for information purposes only and do not constitute an offer or invitation to make an investment in any financial instrument or in any product to which the Company and/or its affiliates provides investment advisory or any other financial services. Any organisations, financial instrument or products described in this material are mentioned for reference purposes only which should not be considered a recommendation for their purchase or sale. Neither the Company nor the authors shall be liable to any person for any action taken on the basis of the information provided. Some statements contained in this material concerning goals, strategies, outlook or other non-historical matters may be forward-looking statements and are based on current indicators and expectations. These forward-looking statements. These forward-looking statements are subject to risks and uncertainties that may cause actual results to differ materially from those contained in the statements. The Company and/or its affiliates may or may not have a position in any financial instrument mentioned and may or may not be actively trading in any such securities. Past performance is not indicative of future results.

Unless stated otherwise this information is communicated by the relevant entity listed below.

Australia: To the extent this material is distributed in Australia it is communicated by Man Investments Australia Limited ABN 47 002 747 480 AFSL 240581, which is regulated by the Australian Securities & Investments Commission (ASIC). This information has been prepared without taking into account anyone's objectives, financial situation or needs.

Austria/Germany/Liechtenstein: To the extent this material is distributed in Austria, Germany and/or Liechtenstein it is communicated by Man (Europe) AG, which is authorised and regulated by the Liechtenstein Financial Market Authority (FMA). Man (Europe) AG is registered in the Principality of Liechtenstein no. FL-0002.420.371-2. Man (Europe) AG is an associated participant in the investor compensation scheme, which is operated by the Deposit Guarantee and Investor Compensation Foundation PCC (FL-0002.039.614-1) and corresponds with EU law. Further information is available on the Foundation's website under www.eas-liechtenstein.li. This material is of a promotional nature.

**European Economic Area:** Unless indicated otherwise this material is communicated in the European Economic Area by Man Asset Management (Ireland) Limited ('MAMIL') which is registered in Ireland under company number 250493 and has its registered office at 70 Sir John Rogerson's Quay, Grand Canal Dock, Dublin 2, Ireland. MAMIL is authorised and regulated by the Central Bank of Ireland under number C22513.

**Hong Kong SAR:** To the extent this material is distributed in Hong Kong SAR, this material is communicated by Man Investments (Hong Kong) Limited and has not been reviewed by the Securities and Futures Commission in Hong Kong. This material can only be communicated to intermediaries, and professional clients who are within one of the professional investors exemptions contained in the Securities and Futures Ordinance and must not be relied upon by any other person(s).

Japan: To the extent this material is distributed in Japan it is communicated by Man Group Japan Limited, Financial Instruments Business Operator, Director of Kanto Local Finance Bureau (Financial instruments firms) No. 624 for the purpose of providing information on investment strategies, investment services, etc. provided by Man Group, and is not a disclosure document based on laws and regulations. This material can only be communicated only to professional investors (i.e. specific investors or institutional investors as defined under Financial Instruments Exchange Law) who may have sufficient knowledge and experience of related risks.

Switzerland: To the extent the material is made available in Switzerland the communicating entity is:

- For Clients (as such term is defined in the Swiss Financial Services Act): Man Investments (CH) AG, Huobstrasse 3, 8808 Pfäffikon SZ, Switzerland.
  Man Investment (CH) AG is regulated by the Swiss Financial Market Supervisory Authority ('FINMA'); and
- For Financial Service Providers (as defined in Art. 3 d. of FINSA, which are not Clients): Man Investments AG, Huobstrasse 3, 8808 Pfäffikon SZ, Switzerland, which is regulated by FINMA.

**United Kingdom:** Unless indicated otherwise this material is communicated in the United Kingdom by Man Solutions Limited ('MSL') which is a private limited company registered in England and Wales under number 3385362. MSL is authorised and regulated by the UK Financial Conduct Authority (the 'FCA') under number 185637 and has its registered office at Riverbank House, 2 Swan Lane, London, EC4R 3AD, United Kingdom.

**United States:** To the extent this material is distributed in the United States, it is communicated and distributed by Man Investments, Inc. ('Man Investments'). Man Investments is registered as a broker-dealer with the SEC and is a member of the Financial Industry Regulatory Authority ('FINRA'). Man Investments is also a member of the Securities Investor Protection Corporation ('SIPC'). Man Investments is a wholly owned subsidiary of Man Group plc. The registration and memberships described above in no way imply a certain level of skill or expertise or that the SEC, FINRA or the SIPC have endorsed Man Investments. Man Investments, 1345 Avenue of the Americas, 21<sup>st</sup> floor, New York, NY 10105.

This material is proprietary information and may not be reproduced or otherwise disseminated in whole or in part without prior written consent. Any data services and information available from public sources used in the creation of this material are believed to be reliable. However accuracy is not warranted or guaranteed. ©Man 2023.

MKT009467/ST/GL/W