For institutional investor, qualified investor and investment professional use only. Not for retail public distribution.





Man AHL

Cryptocurrencies. If You're Gonna Do It, Do It Right.

April, 2024 Time to read: 9 minutes

Authors

Rupert Goodall Client Portfolio Manager, Man AHL Tarek Abou Zeid Partner and Senior Client Portfolio Manager, Man AHL

"

The SEC decision to approve multiple US bitcoin spot ETPs earlier this year marked a pivotal moment for the nascent asset class.

Executive Summary

As cryptocurrencies are further brought into the mainstream by the recent launch of spot cryptocurrency exchange-traded products (ETPs), investors should not be complacent about the risks associated with investing in the asset class. We believe that any investor who is looking to gain long-only exposure to cryptocurrency, whatever their motivation, should do so in a way which appropriately manages the risks inherent with the asset class.

A Step Further from the Shadows

After a tumultuous two years, which saw the failure of several crypto firms, the US Securities and Exchange Commission's (SEC) decision to approve multiple US bitcoin spot ETPs earlier this year marked a pivotal moment for the nascent asset class and helped to push it even further into the mainstream. Investor demand was self-evident, with the newly launched ETPs attracting US\$30 billion in inflows over the course of 40 days (Figure 1).

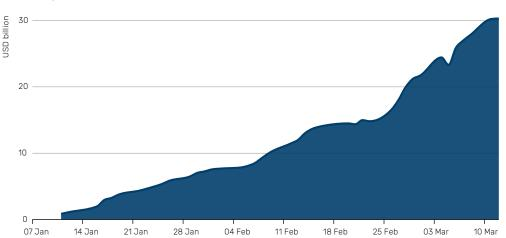


Figure 1. Flows into US Spot Bitcoin ETFs Following SEC's Approval on 11 January 2024. Excluding the Grayscale Bitcoin Trust (GBTC)

Source: Bloomberg, as of March 2024. Includes the newly approved spot ETFs: IBIT US Equity, FBTC US Equity, ARKB US Equity, BITB US Equity, BTCO US Equity, HODL US Equity, BRRR US Equity, EZBC US Equity, BTCW US Equity. Excludes GBTC US Equity.

The availability of futures, and now spot, ETPs has removed many of the hurdles previously faced by investors wanting to access cryptocurrencies. Previously, they either would have had to set up a digital wallet or open an account with a crypto trading platform in order to gain exposure to the asset class.

As well as simplifying access to the market, ETPs have mitigated much of the due diligence burden associated with directly holding the coins. In spite of this there are still several important considerations which relate to the characteristics of the underlying asset class that we would like to address.

Broadly speaking long-only investors fall into two camps; those that are believers, who for example, see digital currencies replacing fiat or expect exponential price appreciation (think here of ARK's Cathie Wood who envisages that bitcoin will exceed \$1 million by 2030¹). And those who are more sceptical but see the benefit of including a long-only allocation to the asset class as part of a diversified portfolio.

Whatever the motivation, we believe that any investor looking to gain long-only exposure to cryptocurrency, should do so in a way which appropriately manages the risks inherent with the asset class.

Any investor looking to gain long-only exposure to cryptocurrency, should do so in a way which appropriately manages the risks inherent with the asset class.

^{1.} https://www.nasdaq.com/articles/ark-invests-cathie-wood-says-the-price-of-one-bitcoin-could-rise-to-\$1.5m

Diversification

The first consideration for investors weighing the current spot and futures ETP offering is the narrowness of the investible universe, which is currently limited to bitcoin and ether².

While, in general, the correlation between cryptocurrencies tends to be high, it is not perfectly so. As a result, investors can achieve diversification by expanding the investment universe to include coins and tokens which span multiple applications, from smart contract chains to the Metaverse.

	втс	ETH	SOL	ADA	MATIC	AVAX	LINK	DOT	АТОМ
втс	1.00	0.64	0.56	0.37	-0.11	0.56	0.54	0.85	0.48
ЕТН	0.64	1.00	0.68	0.64	0.50	0.73	0.76	0.82	0.49
SOL	0.56	0.68	1.00	0.77	0.49	0.78	0.63	0.80	0.63
ADA	0.37	0.64	0.77	1.00	0.57	0.40	0.69	0.77	0.46
MATIC	-0.11	0.50	0.49	0.57	1.00	0.59	0.37	0.56	0.04
AVAX	0.56	0.73	0.78	0.40	0.59	1.00	0.52	0.47	0.30
LINK	0.54	0.76	0.63	0.69	0.37	0.52	1.00	0.87	0.66
DOT	0.85	0.82	0.80	0.77	0.56	0.47	0.87	1.00	0.64
АТОМ	0.48	0.49	0.63	0.46	0.04	0.30	0.66	0.64	1.00

Figure 2. Correlation Matrix of Some Commonly Traded Cryptocurrencies



Importantly, correlation to riskier assets such as equities is low, with the average correlation of bitcoin and ether to the S&P 500 Index coming in at 0.15.

Source: Man Group database, as of 31 December 2023.

Outside of the crypto sphere there is on average, and based on the relatively short history available, limited correlation to other asset classes, as exhibited in Figure 3. Importantly, correlation to riskier assets such as equities is low, with the average correlation of bitcoin and ether to the S&P 500 Index coming in at 0.15. This diversification further underscores the benefits of including an allocation to digital assets as part of a diversified portfolio. A caveat to this, which we discuss in greater detail in the risk management section below, is that we have observed periods when the short-term correlation between equities and cryptocurrencies has increased rapidly.

Figure 3. Correlation to Other Asset Classes



"

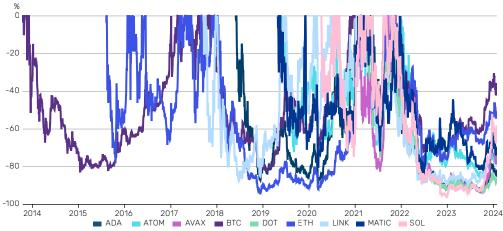
The high and variable volatility of cryptocurrencies underscores the need for active risk management.



Risk Management

The high and variable volatility of cryptocurrencies coupled with the significant drawdowns, which are routinely in the order of 80% (Figure 4), underscores the need for active risk management when investing in cryptocurrencies. This dynamic risk management is not inherently available to those who opt to gain exposure via ETPs, which tend to offer investors unadulterated long exposure to the underlying coins.





Source: Man Group database, Bloomberg, as of 31 December 2023.

"

While cryptocurrencies undoubtedly suffer from left tail events, it is important to note that these have historically occurred at a lower frequency than the S&P 500. In a previous article, <u>Active Risk Management in Practice</u>, we wrote about three key ingredients to active risk management when investing in traditional asset classes:

- 1. Volatility scaling positions to account for persistent or sudden fluctuations in volatility.
- 2. Momentum protect against downward trends in prices.
- 3. Correlation detect spikes in correlation and subsequent loss of diversification.

The same three ingredients, which we will examine in turn, can provide a useful framework for cryptocurrency investing, where taking a risk-based approach seems all the more important when dealing with such a volatile asset class.

Volatility

The observations made in <u>Harvey et al. (2022)</u> that, similar to other asset classes, cryptocurrencies exhibit persistence in volatility, affords us the ability to manage the risk of extreme left tail returns. While cryptocurrencies undoubtedly suffer from left tail events, it is important to note that these have historically occurred at a lower frequency than the S&P 500³.

The caveat here is that, although occurring at a lower frequency, the magnitude of a three plus standard deviation move in bitcoin or ether has a much larger P&L impact given the higher volatility.

High volatility, however, can be managed by dynamic volatility scaling given the persistence in volatility from one period to the next. This enables us to target a consistent level of volatility, rather than a consistent level of notional exposure, irrespective of the native volatility of each coin. The result has the desired effect of stabilising returns as well as reducing the magnitude of left-tail events by lowering exposure when markets are volatile, which is when these left-tail events typically occur.

Momentum

<u>Harvey et al. (2022)</u> also confirms that the trend characteristics of cryptocurrencies are analogous to that of other asset classes such as equities, bonds, and commodities. Indeed, the trends in cryptocurrencies may be more pronounced as a result of the high participation of retail investors, who tend to exhibit the behavioural biases associated with trendfollowing more strongly than their institutional counterparts.

While positively trending prices are of no concern to long-only investors, sustained negative performance is. The risk of this, however, may be mitigated through the use of a trend-based overlay, which reduces exposure when faced with persistently falling prices.

"

In normal times the correlation between cryptocurrencies and equities is low. However, in a 'risk-off' event, the risk of crossasset contagion can become material.

Correlation

Finally, we consider correlation. As noted above, by expanding the investible universe beyond bitcoin and ether, investors can attain a degree of diversification within the coin portfolio itself. This, however, needs to be monitored as in the event of a crisis the diversification benefit can disappear as market participants look to dump all assets that are perceived to be 'risk on'. This risk can be managed by monitoring the interaction between cryptocurrencies and other assets. In normal times the correlation between cryptocurrencies and equities is low. However, in a 'risk-off' event, the risk of cross-asset contagion can become material as investors cut exposure to risky asset classes, including crypto. This contagion risk is observable in Figure 5, where we compare the correlations between bitcoin and ether to the S&P 500, in each return decile of the index. To guard against this, we can apply a correlation overlay that identifies periods where contagion risk

^{3.} Read more here: https://papers.ssrn.com/sol3/papers.cfm?abstract_id=4124576

from equity weakness is elevated or when diversification levels within the coin portfolio drops. In the event of either of these being detected the overlay activates, cutting exposure at the portfolio level in response.

Figure 5. Correlation Between Bitcoin and Ether per Decile of S&P 500 Index Monthly Returns



Uses high frequency correlations for bitcoin and ether against S&P 500 futures. Source: Man Group database, as of 31 December 2023.

These risk management techniques are sympathetic to the risk characteristics that have been broadly observed across the cryptocurrency universe, and their application, either independently or in conjunction with one another, can help reduce drawdowns and stabilise returns.

Institutional Grade Infrastructure

Another aspect of risk which can be managed is in respect to the trading and custody of coins. By implementing institutional-grade infrastructure, the risk of a counterparty default à la FTX or the USD1.7 billion stolen from exchanges over 231 incidents in 2023⁴, can be mitigated. There are multiple prongs to this approach. However, a robust vetting process of the coins, exchanges and custodians is undoubtedly the bedrock. This process requires significant resources from across legal, financial crime, compliance, risk, and operations, which may only be available to the largest, most well-established institutions.

Parting Thoughts

Investors are faced with two approaches to improve risk-adjusted returns: (i) increase the investment return, or (ii) reduce the risk. Our approach to long-only investing has always been to focus on the latter, the risk management approach. As we noted in <u>No More Horses!</u>, forecasting returns accurately is a famously fruitless exercise. However, as evidenced in <u>Harvey et al. (2018)</u>, we believe that we can forecast risk with some accuracy. This approach has been successfully applied to traditional asset classes and we see no reason why it cannot be applied to cryptocurrencies as well.

By implementing institutional-grade infrastructure, the risk of a counterparty default can be mitigated.

^{4.} Source https://go.chainalysis.com/2023-crypto-crime-report.html

Bibliography

Harvey, Campbell R. and Abou Zeid, Tarek and Draaisma, Teun and Luk, Martin and Neville, Henry and Rzym, Andre and van Hemert, Otto, An Investor's Guide to Crypto (September 1, 2022). Available at SSRN: <u>https://papers.ssrn.com/sol3/papers.</u> <u>cfm?abstract_id=4124576</u>

Harvey, Campbell R. and Hoyle, Edward and Korgaonkar, Russell and Rattray, Sandy and Sargaison, Matthew and van Hemert, Otto, The Impact of Volatility Targeting (June 25, 2018). Available at SSRN: https://papers.ssrn.com/sol3/papers.cfm?abstract_id=3175538

Korgaonkar, R., Robertson, G. (2021), "We See Risk Where Others May Not: Active Risk Management in Practice", *Man Institute*, Available at: <u>https://www.man.com/maninstitute/</u> <u>active-risk-management-in-practice</u>

Robertson, G. (2022), "No More Horses! The Predictability of Returns and Risk, and Their Use in Asset Management", *Man Institute*, Available at: <u>https://www.man.com/maninstitute/no-more-horses</u>

Authors




Rupert Goodall Client Portfolio Manager, Man AHL

Rupert Goodall is a Client Portfolio Manager at Man AHL. He has responsibility for investor engagement, new product development, and client communication. Prior to joining Man AHL in 2022, Rupert worked at Man FRM for four years, focusing on the operational and oversight functions of the managed account platform. Rupert holds a BSc (hons) in Economics from the University of Bristol.



Tarek Abou Zeid Partner and Senior Client Portfolio Manager, Man AHL

Tarek Abou Zeid is a Partner and Senior Client Portfolio Manager at Man AHL with responsibility for investor engagement, new product development, and client communication. Prior to joining Man AHL, Tarek was at Amundi/Pioneer, where he advised clients on cross-asset portfolio construction and institutional solutions. Before that, Tarek worked for Quant Capital researching and implementing systematic strategies. He holds a degree in electrical engineering, majoring in signal processing and optical communication, from RWTH Aachen University and has worked at Stanford University researching optical modulation techniques. www.man.com/maninstitute





Important Information

This information is communicated and/or distributed by the relevant Man entity identified below (collectively the 'Company') subject to the following conditions and restriction in their respective jurisdictions.

Opinions expressed are those of the author and may not be shared by all personnel of Man Group plc ('Man'). These opinions are subject to change without notice, are for information purposes only and do not constitute an offer or invitation to make an investment in any financial instrument or in any product to which the Company and/or its affiliates provides investment advisory or any other financial services. Any organisations, financial instrument or products described in this material are mentioned for reference purposes only which should not be considered a recommendation for their purchase or sale. Neither the Company nor the authors shall be liable to any person for any action taken on the basis of the information provided. Some statements contained in this material concerning goals, strategies, outlook or other non-historical matters may be forward-looking statements and are based on current indicators and expectations. These forward-looking statements speak only as of the date on which they are made, and the Company undertakes no obligation to update or revise any forward-looking statements. These forward-looking statements are subject to risks and uncertainties that may cause actual results to differ materially from those contained in the statements. The Company and/or its affiliates may or may not have a position in any financial instrument mentioned and may or may not be actively trading in any such securities. Past performance is not indicative of future results.

Unless stated otherwise this information is communicated by the relevant entity listed below.

Australia: To the extent this material is distributed in Australia it is communicated by Man Investments Australia Limited ABN 47 002 747 480 AFSL 240581, which is regulated by the Australian Securities & Investments Commission (ASIC). This information has been prepared without taking into account anyone's objectives, financial situation or needs.

Austria/Germany/Liechtenstein: To the extent this material is distributed in Austria, Germany and/or Liechtenstein it is communicated by

Man (Europe) AG, which is authorised and regulated by the Liechtenstein Financial Market Authority (FMA). Man (Europe) AG is registered in the Principality of Liechtenstein no. FL-0002.420.371-2. Man (Europe) AG is an associated participant in the investor compensation scheme, which is operated by the Deposit Guarantee and Investor Compensation Foundation PCC (FL-0002.039.614-1) and corresponds with EU law. Further information is available on the Foundation's website under www.eas-liechtenstein.li. This material is of a promotional nature.

European Economic Area: Unless indicated otherwise this material is communicated in the European Economic Area by Man Asset Management (Ireland) Limited ('MAMIL') which is registered in Ireland under company number 250493 and has its registered office at 70 Sir John Rogerson's Quay, Grand Canal Dock, Dublin 2, Ireland. MAMIL is authorised and regulated by the Central Bank of Ireland under number C22513.

Hong Kong SAR: To the extent this material is distributed in Hong Kong SAR, this material is communicated by Man Investments (Hong Kong) Limited and has not been reviewed by the Securities and Futures Commission in Hong Kong. This material can only be communicated to intermediaries, and professional clients who are within one of the professional investors exemptions contained in the Securities and Futures Ordinance and must not be relied upon by any other person(s).

Japan: To the extent this material is distributed in Japan it is communicated by Man Group Japan Limited, Financial Instruments Business Operator, Director of Kanto Local Finance Bureau (Financial instruments firms) No. 624 for the purpose of providing information on investment strategies, investment services, etc. provided by Man Group, and is not a disclosure document based on laws and regulations. This material can only be communicated only to professional investors (i.e. specific investors or institutional investors as defined under Financial Instruments Exchange Law) who may have sufficient knowledge and experience of related risks.

Switzerland: To the extent the material is made available in Switzerland the communicating entity is:

- For Clients (as such term is defined in the Swiss Financial Services Act): Man Investments (CH) AG, Huobstrasse 3, 8808 Pfäffikon SZ, Switzerland. Man Investment (CH) AG is regulated by the Swiss Financial Market Supervisory Authority ('FINMA'); and
- For Financial Service Providers (as defined in Art. 3 d. of FINSA, which are not Clients): Man Investments AG, Huobstrasse 3, 8808 Pfäffikon SZ, Switzerland, which is regulated by FINMA.

United Kingdom: Unless indicated otherwise this material is communicated in the United Kingdom by Man Solutions Limited ('MSL') which is a private limited company registered in England and Wales under number 3385362. MSL is authorised and regulated by the UK Financial Conduct Authority (the 'FCA') under number 185637 and has its registered office at Riverbank House, 2 Swan Lane, London, EC4R 3AD, United Kingdom.

United States: To the extent this material is distributed in the United States, it is communicated and distributed by Man Investments, Inc.

('Man Investments'). Man Investments is registered as a broker-dealer with the SEC and is a member of the Financial Industry Regulatory Authority ('FINRA'). Man Investments is also a member of the Securities Investor Protection Corporation ('SIPC'). Man Investments is a wholly owned subsidiary of Man Group plc. The registration and memberships described above in no way imply a certain level of skill or expertise or that the SEC, FINRA or the SIPC have endorsed Man Investments. Man Investments, 1345 Avenue of the Americas, 21st floor, New York, NY 10105.

This material is proprietary information and may not be reproduced or otherwise disseminated in whole or in part without prior written consent. Any data services and information available from public sources used in the creation of this material are believed to be reliable. However accuracy is not warranted or guaranteed. ©Man 2024

MKT011159/NS/G/W